Labor Economics, 14.661. Additional Lectures in Search, Matching and Unemployment

Daron Acemoglu

MIT

December 2016

Endogenous Job Destruction

- Let us now return to frictional matching.
- So far we treated the rate at which jobs get destroyed as a constant, *s*, giving us the simple flow equation

$$\dot{u} = s(1-u) - \theta q(\theta) u$$

- But in practice firms decide when to expand and contract, so it's a natural next step to endogenize *s*.
- Suppose that each firm consists of a single job (so we are now taking a position on for size).

 Also assume that the productivity of each firm consists of two components, a common productivity and a firm-specific productivity.

productivity for firm
$$i = \underbrace{p}_{\text{common productivity}} + \underbrace{\sigma \times \varepsilon_i}_{\text{firm-specific}}$$

where

$$\varepsilon_i \sim F(\cdot)$$

over support $\underline{\varepsilon}$ and $\overline{\varepsilon}$, and σ is a parameter capturing the importance of firm-specific shocks.

- Moreover, suppose that each new job starts at \u03c8 = \u03c8, but does not necessarily stay there.
- In particular, there is a new draw from $F(\cdot)$ arriving at the flow the rate λ .

• To further simplify the discussion, let us ignore wage determination and set

$$w = b$$

 This then gives the following value function (written in steady state) for a an active job with productivity shock ε (though this job may decide not to be active):

$$rJ^{F}(\varepsilon) = p + \sigma \varepsilon - b + \lambda \left[\int_{\underline{\varepsilon}}^{\overline{\varepsilon}} \max\{J^{F}(x), J^{V}\}dF(x) - J^{F}(\varepsilon)
ight]$$

where J^V is the value of a vacant job, which is what the firm becomes if it decides to destroy.

• The max operator takes care of the fact that the firm has a choice after the realization of the new shock, *x*, whether to destroy or to continue.

• Since with free entry $J^V = 0$, we have

$$rJ^{F}(\varepsilon) = p + \sigma\varepsilon - b + \lambda \left[E(J^{F}) - J^{F}(\varepsilon) \right]$$
(1)

where $J^F(\varepsilon)$ is the value of employing a worker for a firm as a function of firm-specific productivity.

Also

$$E(J^{F}) = \int_{\underline{\varepsilon}}^{\overline{\varepsilon}} \max\left\{J^{F}(x), 0\right\} dF(x)$$
(2)

is the expected value of a job after a draw from the distribution $F(\varepsilon)$.

- Given the Markov structure, the value conditional on a draw does not depend on history.
- Intuition?

• Differentiation of (1) immediately gives

$$\frac{dJ^{F}\left(\varepsilon\right)}{d\varepsilon} = \frac{\sigma}{r+\lambda} > 0 \tag{3}$$

- Greater productivity gives greater values the firm.
- When will job destruction take place?
- Since (3) establishes that J^F is monotonic in ε , job destruction will be characterized by a cut-off rule, i.e.,

$$\exists \varepsilon_d : \varepsilon < \varepsilon_d \longrightarrow \text{destroy}$$

• Clearly, this cutoff threshold will be defined by

$$rJ^{F}(\varepsilon_{d}) = 0$$

But we also have

$$rJ^{F}(\varepsilon_{d}) = p + \sigma \varepsilon_{d} - b + \lambda \left[E(J^{F}) - J^{F}(\varepsilon_{d}) \right],$$

which yields an equation for the value of a job after a new draw:

$$E(J^F) = -\frac{p + \sigma \varepsilon_d - b}{\lambda} > 0$$

- E (J^F) > 0 implies that the expected value of continuation is positive (remember equation (2)).
- Therefore, the flow profits of the marginal job, $p + \sigma \varepsilon_d b$, must be negative.
- Interpretation?

• Furthermore, we have a tractable equation for $J^F(\varepsilon)$:

$$J^{\mathsf{F}}(\varepsilon) = \frac{\sigma}{r+\lambda}(\varepsilon - \varepsilon_d)$$

• To characterize $E(J^F)$, note that

$$E(J^{F}) = \int_{\varepsilon_{d}}^{\overline{\varepsilon}} J^{F}(x) dF(x)$$

Integration by parts

$$E(J^{F}) = \int_{\varepsilon_{d}}^{\overline{\varepsilon}} J^{F}(x) dF(x) = J^{F}(x)F(x)\Big|_{\varepsilon_{d}}^{\overline{\varepsilon}} - \int_{\varepsilon_{d}}^{\overline{\varepsilon}} F(x) \frac{dJ^{F}(x)}{dx} dx$$

$$= J^{F}(\overline{\varepsilon}) - \frac{\sigma}{\lambda + r} \int_{\varepsilon_{d}}^{\overline{\varepsilon}} F(x) dx$$

$$= \frac{\sigma}{\lambda + r} \int_{\varepsilon_{d}}^{\overline{\varepsilon}} [1 - F(x)] dx$$

where the last line use the fact that $J^{F}(\varepsilon) = \frac{\sigma}{\lambda + r}(\varepsilon - \varepsilon_{d})$.

Daron Acemoglu (MIT)

Search, Matching, Unemployment

December 2016 8 / 83

• Next, we have that

$$\underbrace{p+\sigma\varepsilon_d-b}$$

profit flow from marginal job

$$-\frac{\lambda\sigma}{r+\lambda}\int_{\varepsilon_d}^{\overline{\varepsilon}}\left[1-F(x)\right]dx$$

$$<$$
 0 due to option value

- Again "hoarding".
- More importantly, we have

$$\frac{d\varepsilon_d}{d\sigma} = \frac{p-b}{\sigma} \left[\sigma(\frac{r+\lambda F(\varepsilon_d)}{r+\lambda}) \right]^{-1} > 0.$$

=

• Therefore, when there is more dispersion of firm-specific shocks, there will be more job destruction

- The job creation part of this economy is similar to before.
- In particular, since firms enter at the productivity $\bar{\epsilon}$, we have

$$q(\theta) J^{F}(\bar{\varepsilon}) = \gamma_{0}$$
$$\implies \frac{\gamma_{0}(r+\lambda)}{\sigma(\bar{\varepsilon}-\varepsilon_{d})} = q(\theta)$$

- Recall that as in the basic search model, job creation is "sluggish", in the sense that it is dictated by the matching function; it cannot jump it can only increase by investing more resources in matching.
- On the other hand, job destruction is a jump variable so it has the potential to adjust much more rapidly (but of course the relative importance of job creation and job destruction in practice is an empirical matter)

- The Beveridge curve is also different now.
- Flow into unemployment is also endogenous, so in steady-state we need to have

$$\lambda F(\varepsilon_d)(1-u) = q(\theta)\theta u$$

In other words:

$$u = \frac{\lambda F(\varepsilon_d)}{\lambda F(\varepsilon_d) + q(\theta)\theta},$$

which is very similar to our Beveridge curve above, except that $\lambda F(\varepsilon_d)$ replaces *s*.

- The most important implication of this is that shocks (for example to productivity) now also shift the Beveridge curve shifts.
- E.g., an increase in *p* will cause an inward shift of the Beveridge curve; so at a given level of creation, unemployment will be lower.
- How does endogenous job destruction affects efficiency?

Daron Acemoglu (MIT)

Search, Matching, Unemployment

A Two-Sector Search Model

- Now consider a two-sector version of the search model, where there are skilled and unskilled workers.
- Suppose that the labor force consists of L_1 and L_2 workers, i.e.
- L_1 : unskilled worker
- L_2 : skilled worker
 - Firms decide whether to open a skilled vacancy or an unskilled vacancy.

$$\left. egin{array}{ll} M_1 = x(U_1,\,V_1) \ M_2 = x(U_2,\,V_2) \end{array}
ight\}$$
 the same matching function in both sectors.

- Opening vacancies is costly in both markets with
 - γ_1 : cost of vacancy for unskilled worker
 - γ_2 : cost of vacancy for skilled worker.

A Two-Sector Search Model (continued)

• As before, shocks arrive at some rate, here assumed to be exogenous and potentially different between the two types of jobs

 s_1 , s_2 : separation rates

- Finally, we allow for population growth of both skilled unskilled workers to be able to discuss changes in the composition of the labor force.
- In particular, let the rate of population growth of L_1 and L_2 be n_1 and n_2 respectively.

 n_1, n_2 : population growth rates

• This structure immediately implies that there will be two separate Beveridge curves for unskilled and skilled workers, given by

$$u_1 = rac{s_1 + n_1}{s_1 + n_1 + heta_1 q(heta_1)}$$
 $u_2 = rac{s_2 + n_2}{s_2 + n_2 + heta_2 q(heta_2)}.$

Intuition?

A Two-Sector Search Model (continued)

- Implication: different unemployment rates are due to three observable features,
 - separation rates,
 - 2 population growth
 - job creation rates.

A Two-Sector Search Model (continued)

• The production side is largely the same as before

output Af(K, N)

where N is the effective units of labor, consisting of skilled and unskilled workers.

- We assume that each unskilled worker has one unit of effective labor, while each skilled worker has $\eta > 1$ units of effective labor.
- Finally, the interest rate is still r and the capital depreciation rate is δ .

Bellman Equations

- Parallel to before.
- For filled jobs

$$rJ_{1}^{F} = Af(k) - (r+\delta)k - w_{1} - s_{1}J_{1}^{F}$$

$$rJ_{2}^{F} = Af(k)\eta - (r+\delta)k\eta - w_{2} - s_{2}J_{2}^{F}$$

• For vacancies

$$\begin{array}{rcl} rJ_{1}^{V} & = & -\gamma_{1} + q(\theta_{1})(J_{1}^{F} - J_{1}^{V}) \\ rJ_{2}^{V} & = & -\gamma_{2} + q(\theta_{2})(J_{2}^{F} - J_{2}^{V}) \end{array}$$

• Free entry:

$$J_1^V = J_2^V = 0$$

Equilibrium

• Using this, we have the value of filled jobs in the two sectors

$$J_1^{\sf F} = rac{\gamma_1}{q(heta_1)} \quad {
m and} \quad J_2^{\sf F} = rac{\gamma_2}{q(heta_2)}$$

 The worker side is also identical, especially since workers don't have a choice affecting their status. In particular,

$$rJ_{1}^{U} = z + \theta_{1}q(\theta_{1})(J_{1}^{E} - J_{1}^{U}) rJ_{2}^{U} = z + \theta_{2}q(\theta_{2})(J_{2}^{E} - J_{2}^{U})$$

where we have assumed the unemployment benefit is equal for both groups (is this reasonable? Important?).

• Finally, the value of being employed for the two types of workers are

$$rJ_i^E = w_i - s(J_i^E - J_i^U)$$

Equilibrium (continued)

• The structure of the equilibrium is similar to before, in particular the modified golden rule and the two wage equations are:

$$\begin{aligned} \mathsf{A}f'(k) &= r + \delta & \mathsf{M}.\mathsf{G}.\mathsf{R}. \\ w_1 &= (1 - \beta)z + \beta \left[\mathsf{A}f(k) - (r + \delta)k + \theta_1\gamma_1\right] \\ w_2 &= (1 - \beta)z + \delta \left[\mathsf{A}f(k)\eta - (r + \delta)k\eta + \theta_2\gamma_2\right] \end{aligned}$$

- The most important result here is that wage differences between skilled unskilled workers are compressed.
- To illustrate this, let us take a simple case and suppose first that

$$\gamma_1 = \gamma_2$$
, $n_1 = n_2$, $s_1 = s_2$, $z = 0$.

• Thus there are no differences in costs of creating vacancies, separation rates, unemployment benefits, and population growth rates between skilled and unskilled workers.

Daron Acemoglu (MIT)

Unemployment Differences

• In this special case, we have

$$u_2 > u_1$$

• Why?

$$\begin{array}{lll} J_1^{\mathsf{F}} &=& \displaystyle \frac{\gamma}{q(\theta_1)} & \text{ and } & J_2^{\mathsf{F}} = \displaystyle \frac{\gamma}{q(\theta_2)} \\ J_2^{\mathsf{F}} &>& \displaystyle J_1^{\mathsf{F}} \Longrightarrow \theta_1 < \theta_2 \Longrightarrow u_1 > u_2. \end{array}$$

• High skill jobs yield higher rents, so everything else equal firms will be keener to create these types of jobs, and the only thing that will equate their marginal profits is a slower rate of finding skilled workers, i.e., a lower rate of unemployment for skilled than unskilled workers

Unemployment Differences More Generally

- There are also other reasons for higher unemployment for unskilled workers.
- Also, $s_1 > s_2$ but lately $n_1 < n_2$ so the recent fall in n_1 and increase in n_2 should have helped unskilled unemployment.
- But $z \uparrow$ has more impact on unskilled wages.
- $\eta \uparrow \Longrightarrow$ "skill-biased" technological change.

$$\implies u_1 = cst, w_1 = cst \\ u_2 \downarrow, w_2 \uparrow$$

Does the Cost of Capital Matter?

- A set of interesting effects happen when r are endogenous.
- Suppose we have $\eta \uparrow$, this implies that demand for capital goes up, and this will increase the interest rate, i.e., $r \uparrow$
- The increase in the interest rate will cause

 $u_1\uparrow$, $w_1\downarrow$.

Labor Force Participation

- Can this model explain non-participation?
- Suppose that workers have outside opportunities distributed in the population, and they decide to take these outside opportunities if the market is not attractive enough.
- Suppose that there are N_1 and N_2 unskilled and skilled workers in the population.
- Each unskilled worker has an outside option drawn from a distribution $G_1(v)$, while the same distribution is $G_2(v)$ for skilled workers.
- In summary:

Labor Force Participation (continued)

- Given v; the worker has a choice between J_i^U and v.
- Clearly, only those unskilled workers with

 $J_1^U \geq v$

will participate and only skilled workers with

$$J_2^U \ge v$$

(why are we using the values of unemployed workers and not employed workers?)

Labor Force Participation (continued)

• Since L_1 and L_2 are irrelevant to steady-state labor market equilibrium above (because of constant returns to scale), the equilibrium equations are unchanged. Then,

$$L_1 = N_1 \int_0^{J_1^U} dG_1(v)$$

$$L_2 = N_2 \int_0^{J_2^U} dG_2(v).$$

 $\eta \uparrow$, $r \uparrow \Longrightarrow u_1 \uparrow$, $w_1 \downarrow J_1^U \downarrow$

- \implies unskilled participation falls (consistent with the broad facts).
 - But this mechanism requires an interest rate response (is this reasonable?)

Equilibrium in the Search Model

Recall that the steady state equilibrium involves

$$(1-\beta)\left[Af(k)-(r+\delta)k-z\right]-\frac{r+\delta+\beta\theta q(\theta)}{q(\theta)}\gamma_0=0$$

- In fact, this condition holds at all points in time not just in steady state
 - because θ is a "jump" variable and can thus immediately take the value consistent with this equation, and all other variables are either constant or parameters;
 - slow dynamics are only in the unemployment rate

Can the Model Generate Significant Employment Fluctuations?

- The answer is no.
- Shimer (AER 2005) for example has shown that the model generates significant movements in unemployment only when shocks are implausibly large.
- In other words, to generate movements in u and θ similar to those in the data, we need much bigger changes in $Af(k) (r + \delta)k$, A or p (labor productivity or TFP) than is in the data.

Understanding Fluctuations in the Search Model

- When A increases, so do the net present discounted value of wages, and this leaves less profits, and therefore there is less of a response from vacancies.
- To see this point in greater detail, let us combine data and the basicc search model developed above.
- In particular, note that in the data the standard deviation of $\ln p$ (log productivity) is about 0.02, while the standard deviation of $\ln \theta$ is about 0.38.
- Therefore, to matched abroad facts with productivity-driven shocks, one needs an elasticity $d \ln \theta / d \ln p$ of approximately 20.
- Can the model generate this?

• To investigate this, consider the equilibrium condition

$$(1-\beta)\left[Af(k)-(r+\delta)k-z\right]-\frac{r+s+\beta\theta q(\theta)}{q(\theta)}\gamma_0=0.$$

Rewrite this as

$$\frac{r+s+\beta\theta q(\theta)}{q(\theta)}\gamma_0 = (1-\beta)\,\rho \tag{4}$$

where p is "net productivity", $p = Af(k) - (r + \delta)k - z$, the net profits that the firm makes over and above the outside option of the worker. This is not exactly the same as labor productivity, but as long as z is small, it is going to be very similar to labor productivity.

• The quantitative predictions of the model will therefore depend on whether the elasticity implied by (4) comes close to a number like 20 or not.

Daron Acemoglu (MIT)

To see this, let us differentiate (4) totally with respect to θ and p.
We obtain:

$$-rac{\left(r+s
ight) }{q(heta)}\gamma _{0}q^{\prime }\left(heta
ight) d heta +eta \gamma _{0}d heta =\left(1-eta
ight) d heta$$

• Now dividing the left-hand side by θ and the right hand side by p, and using the definition of the elasticity of the matching function $\eta(\theta) \equiv -\theta q'(\theta) / q(\theta)$ and the value of p from (4), we have $(r+s) \gamma_0 \eta(\theta) \frac{d\theta}{\theta} + \beta \gamma_0 \theta \frac{d\theta}{\theta} = (1-\beta) \frac{dp}{p} \frac{r+s+\beta \theta q(\theta)}{(1-\beta) q(\theta)} \gamma_0$,

and since $dx/x = d \ln x$, we have the elasticity of the vacancy to unemployment ratio with respect to p as

$$\frac{d\ln\theta}{d\ln p} = \frac{r+s+\beta\theta q(\theta)}{(r+s)\,\eta\,(\theta)+\beta\theta q(\theta)}.$$

Daron Acemoglu (MIT)

Search, Matching, Unemployment

- Therefore, this crucial elasticity depends on the interest rate, the separation rate, the bargaining power of workers, the elasticity of the matching function $(\eta \ (\theta))$, and the job finding rate of workers $(\theta q(\theta))$.
- Let us take one period to correspond to a month. Then the numbers Shimer estimates imply that $\theta q(\theta) \simeq 0.45$, $s \simeq 0.034$ and $r \simeq 0.004$.
- These numbers imply that the monthly interest rate is about 0.4%, an unemployed worker finds a job with a probability of about 0.45 within a month and an employed worker transits into unemployment with probability 0.034. Moreover, like other papers in the literature, Shimer estimates a constant returns to scale Cobb-Douglas matching function,

$$m(u, v) \propto u^{0.72} v^{0.28}$$

• As a first benchmark, suppose that we have efficiency, so that the Hosios condition holds. In this case, we would have $\beta = \eta \ (\theta) = 0.72$. In that case, we have

$$\frac{d \ln \theta}{d \ln p} \simeq \frac{0.034 + 0.004 + 0.72 \times 0.45}{(0.034 + 0.004) \times 0.72 + 0.72 \times 0.45}$$

$$\simeq 1.03,$$

which is substantially smaller than the 20-fold number that seems to be necessary.

- One way to increase this elasticities to reduce the bargaining power of workers below the Hosios level. But this does not help that much.
- ullet The upper bound on the elasticity is reached when eta=0 is

$$\frac{d \ln \theta}{d \ln p} \simeq \frac{0.034 + 0.004}{(0.034 + 0.004) \times 0.72}$$

$$\simeq 1.39,$$
Search, Matching, Unemployment December 2016 31

/ 83

Daron Acemoglu (MIT)

- Yet another way would be to make *p* more variable than labor productivity, which is possible because *p* includes *z*, but it's unlikely that this will go very far.
- In fact, what's happening is related to the cyclicality of wages. Recall that in the steady-state equilibrium,

$$w = (1 - \beta)z + \beta \left[Af(k) - (r + \delta)k + \theta \gamma_0\right].$$

 Therefore, the elasticity of the wage with respect to p is in fact greater than 1 (since it comes both from the direct affect and from the changes in θ); much of the productivity fluctuations are absorbed by the wage.

- Naturally, in matching the data we may not want to limit our focus to just productivity shocks, especially since the correlation between productivity shocks and vacancy-unemployment rate is not that high (roughly about 0.4). So there must be other shocks, but what could those be?
- One possibility is shocks to separation rates, for example because of plant closings. Hall (REStat 2005) also further argues that there is no way to resolve this puzzle by looking at the side of worker inflows into unemployment. He suggests that most of the action is in job creation. To a first approximation, job destruction or worker inflows into unemployment can be ignored. There is debate on this point, those like Steve Davis working on job destruction rates disagreeing, but it's an interesting perspective.

Wage Rigidity

- Another possibility is to assume that wages are "rigid".
- This is the avenue pursued by Hall (AER 2005).
- He argues that any distribution of the quasi-rent created by search frictions can be an equilibrium, and the exact level of wages is determined by "social norms," and take this to be constant.
- If wages are constant, changes in p will translate into bigger changes in J^F, and thus consequently to bigger changes in θ.

Real Wage Rigidity

- The type of wager rigidity that Hall has in mind is "real wage rigidity," meaning that real wages are rigid.
- This may result from fairness type considerations found in the data by Bewley.
- It may also result from other bargaining protocols as emphasized by Hall.
- For example, can firms pay different wages to workers doing the same tasks? Can they create a very unequal wage distribution within a firm?

Quantitative Effects of Real Wage Rigidity

- How large can the impact of wage rigidity be?
- If all other assumptions of search and matching model are maintained, then this is bounded by the labor demand elasticity.
- Consistent with the results that the search model does not generate much fluctuations when $\beta = 0$, the extent of labor market fluctuations will be quite limited in this case also.
- Most estimates of the labor demand elasticity (with respect to wage) are less than 1 (see, e.g., Hamermesh, 1993).
 - In general equilibrium, this follows because labor and capital are often estimated to be complements, which implies demand elasticities less than 1 for both.
 - But it's also true when industry-level demand curves are estimated
- How can we measure the extent of real wage rigidity?
 - Difficult, since how wages would move without "rigidity" is unclear.

Real Wage Rigidity

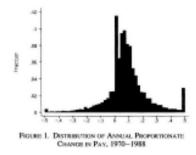
Nominal Wage Rigidity

- Another possibility is downward nominal wage rigidity.
- This was popular in the early Keynesian models, but was then dismissed based on the argument that it would imply countercyclical real wages
 - it would only do so if there are no other shocks than productivity/demand shocks changing labor demand and downward nominal wage rigidity is complete.
- One advantage of this is that its empirical extent can be assessed in a more careful manner.

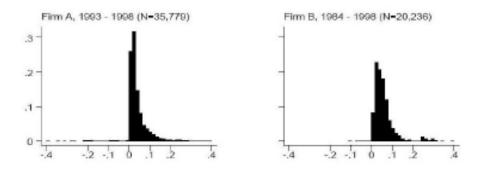
- There is continuing debate on the extent of nominal wage rigidity.
 - Many economists are biased against it because it is difficult to understand why workers should be so averse to nominal wage cuts when they are not as averse to real wage cuts.
- What does the evidence say?
- Little doubt that there is nominal wage rigidity but there is no consensus on its quantitative importance.

- Two kinds of studies:
 - Studies using panel data on individual wages, e.g., McLaughlin, 1994, Kahn, 1997, Card and Hyslop, 1997, Nickell and Quintini, 2003:
 - all find evidence for nominal wage rigidity except McLaughlin;
 - but quantitative magnitude probably difficult to ascertain because of endemic measurement error—with measurement error, downward rigid wages will lead to the impression of wages that are being increased or decreased nominally.
 - Few studies using administrative data, e.g., Baker, Gibbs and Holmstrom, 1994, Lebow, Saks and Wilson, 2003, Fehr and Goette, 2005:
 - find much clearer evidence of nominal wage rigidities;
 - but still conceptual issues in estimating the at date of importance of nominal rigidities.

• The picture from the PSID (Kahn, 1997)



• The picture from administrative data (Fehr and Goette, 2005)



• Conceptual issues:




Fig. 4. Reaf Wage Change Preparecy Distortions Day to Nominal Bigidates

• But in fact, the impact of nominal wage rigidity can be much greater if firms also try to maintain relative wage changes in line with some notional distribution.

Daron Acemoglu (MIT) Search, Matching

Search, Matching, Unemployment

Composition of Jobs

- Search models can also be useful for studying the endogenous (quality) composition of jobs and whether this is sufficient or not.
- I will now sketch two related models of endogenous job composition.
 - A model in which identical workers in equilibrium accept jobs of different qualities, and quality differences arise endogenously from two types of jobs that differ in terms of their capital intensity.
 - A model in which heterogeneous workers look for heterogeneous jobs and the distribution of worker types determines the distribution of job types.

Good Jobs Versus Bad Jobs: Model

- Suppose that there is is a continuum of identical workers with measure normalized to 1.
- All workers are infinitely lived and risk-neutral with discount rate r.
- The technology of production for the final good is:

$$Y = \left(\alpha Y_b^{\rho} + (1 - \alpha) Y_{\varepsilon}^{\rho}\right)^{1/\rho}$$
(5)

where Y_g is the aggregate production of the first input, and Y_b is the aggregate production of the second input, and $\rho < 1$. The elasticity of substitution between Y_g and Y_b is $1/(1-\rho)$.

• The two intermediate goods are sold in competitive markets, so

$$p_b = \alpha Y_b^{\rho-1} Y^{1-\rho}$$

$$p_g = (1-\alpha) Y_g^{\rho-1} Y^{1-\rho}$$

Good Jobs Versus Bad Jobs (continued)

- The technology of production for the inputs is Leontieff.
- When matched with a firm with the necessary equipment (capital k_b or k_g), a worker produces 1 unit of the respective good.
- The equipment required to produce the first input costs k_g while the cost of equipment for the second input is k_b < k_g. In equilibrium, capital-intensive jobs will pay higher wages (thus correspond to "good" jobs).
- Firms can choose either one of two types of vacancies: (i) a vacancy for a intermediate good 1 a good job; (ii) a vacancy for an intermediate good 2 a bad job.
- Search is undirected between the two types of jobs (in the single labor market).

Bellman Equations

• Denoting the proportion of bad job vacancies among all vacancies by ϕ and focusing on steady state, we have

$$rJ^{U} = z + \theta q(\theta) \left[\phi J_{b}^{E} + (1 - \phi) J_{g}^{E} - J^{U} \right]$$
(6)

• The steady state discounted present value of employment for two types of jobs can be written as:

$$rJ_i^E = w_i + s(J^U - J_i^E)$$
(7)

for i = b, g.

 Similarly, when matched, both vacancies produce 1 unit of their goods, so:

$$rJ_i^F = p_i - w_i + s\left(J_i^V - J_i^F\right)$$
(8)

$$rJ_i^V = q(\theta) \left(J_i^F - J_i^V \right) \tag{9}$$

for i = b, g.

Wage Bargaining

 Since workers and firms are risk-neutral and have the same discount rate, Nash Bargaining implies that w_b and w_g will be chosen so that:

$$(1 - \beta)(J_b^E - J^U) = \beta(J_b^F - J_b^V)$$

$$(1 - \beta)(J_g^E - J^U) = \beta(J_g^F - J_g^V)$$

$$(10)$$

- Important feature: workers cannot pay to be employed in high wage jobs.
- Free entry:

$$J_i^V = k_i. \tag{11}$$

• Finally, the steady state unemployment rate is as usual

$$u = \frac{s}{s + \theta q(\theta)}.$$
 (12)

Steady-State Equilibrium

- Let ϕ be the fraction of good job vacancies.
- ullet Then $Y_b=(1-u)\phi$ and $Y_g=(1-u)(1-\phi),$ and thus

$$p_{g} = (1-\alpha)(1-\phi)^{\rho-1} \left[\alpha \phi^{\rho} + (1-\alpha)(1-\phi)^{\rho} \right]^{\frac{1-\rho}{\rho}}$$
(13)
$$p_{b} = \alpha \phi^{\rho-1} \left[\alpha \phi^{\rho} + (1-\alpha)(1-\phi)^{\rho} \right]^{\frac{1-\rho}{\rho}}.$$

Wages can then be determined as

$$w_i = \beta \left(p_i - rk_i \right) + (1 - \beta) r J^U.$$
(14)

• Zero profit conditions can be written as

$$\frac{q(\theta)(1-\beta)\left(p_b - rJ^U\right)}{r+s+(1-\beta)q(\theta)} = rk_b$$
(15)

$$\frac{q(\theta)(1-\beta)\left(p_{g}-rJ^{U}\right)}{r+s+(1-\beta)q(\theta)}=rk_{g}.$$
(16)

Intuition?

Daron Acemoglu (MIT)

Steady-State Equilibrium (continued)

• Now combining (14), (15) and (16), we get :

$$w_g - w_b = \frac{(r+s)(rk_g - rk_b)}{q(\theta)} > 0$$
(17)

• Therefore, wage differences are related to the differences in capital costs and also to the average duration of a vacancy. In particular, when $q(\theta) \rightarrow \infty$, the equilibrium converges to the Walrasian limit point, and both w_g and w_b converge to rJ^U , so wage differences disappear. (Why?)

Steady-State Equilibrium (continued)

- Let us first start with the case in which $ho \leq$ 0, so that good and bad jobs are gross complements.
- In this case:

Proposition

Suppose that $\rho \leq 0$. Then, a steady state equilibrium with $\phi \in (0, 1)$ always exists and is characterized by (13), (14), (15), (16) and (??). In equilibrium, for all $k_g > k_b$, we have $p_g > p_b$ and $w_g > w_b$.

- When $\rho > 0$, an equilibrium continues to exist, but does not need to be interior, so one of (15) and (16) may not hold. A particular example of this is discussed in the next subsection.
- There can also be multiple equilibria.

Welfare

• Consider utilitarian welfare:

$$TS = (1-u) \left[\phi(p_b - rk_b) + (1-\phi)(p_g - rk_g) \right] - \theta u \left(\phi rk_b + (1-\phi)rk_b \right)$$
(18)

- Intuitively, this is equal to total flow of net output, which consists of the number of workers in good jobs ((1 − φ)(1 − u)) times their net output (p_g minus the flow cost of capital rk_g), plus the number of workers in bad jobs (φ(1 − u)) times their net product (p_b − rk_b), minus the flow costs of job creation for good and bad vacancies (respectively, θu(1 − φ)rk_g and θuφrk_b).
- Constrained optimal allocations would be given by solutions to the maximization of (18) subject to (12), and we have one source of some optimality due to the failure of Hosios conditions.

Welfare (continued)

• But more interesting is distortions in the composition of jobs. Consider:

$$\frac{dTS}{d\phi} = (1-u) \cdot \left[\frac{d(\phi p_b + (1-\phi)p_g)}{d\phi}\right] - (1-u+u\theta) \cdot \{rk_b - rk_g\}.$$

• Using (12), (13), (15) and (16) to substitute out u, and k_i , we obtain

$$\frac{dTS}{d\phi}\Big|_{dec.\ eq.} = \frac{\theta q(\theta)}{s + \theta q(\theta)} \cdot \left(1 + \frac{(s + q(\theta))(1 - \beta)}{r + s + (1 - \beta)q(\theta)}\right) \cdot (p_b - p_g) < 0.$$

• This expression is always negative, irrespective of the value of θ , so starting from laissez-faire equilibrium, a reduction in ϕ will increase social surplus. Therefore:

Welfare (continued)

Proposition

Let $\phi^{s}(\theta)$ be the value of ϕ that the social planner would choose at labor market tightness θ , and $\phi^{*}(\theta)$ be the laissez-faire equilibrium with z = 0, then $\phi^{*}(\theta) > \phi^{s}(\theta)$ for all θ . That is, in the laissez-faire equilibrium, the proportion of bad jobs is too high.

- The intuition is in terms of pecuniary externalities.
- In equilibrium, good jobs always create greater positive pecuniary externalities workers (why?).

Minimum Wages and Unemployment Benefit

Proposition

Both the introduction of a minimum wage \underline{w} and an increase in unemployment benefit z decrease θ and ϕ . Therefore, they improve the composition of jobs and average labor productivity, but increase unemployment. The impact on overall surplus is ambiguous.

Intuition.

Heterogeneity and Composition of Jobs

- A different and richer set of issues arise when there is heterogeneity among workers.
- Such models are more complicated, so I will present a simplified static version with two types of workers (and endogenous distribution of job qualities).

Static Model

- There is a mass 1 of risk-neutral workers and a mass 1 of risk-neutral and profit-maximizing firms. The economy lasts for one period, and contains workers in two education groups, high and low (e.g. high school and college graduates).
- Let the fraction of skilled workers by ϕ , and normalize the human capital of unskilled workers to h = 1 and the human capital of skilled workers to $h = \eta > 1$.
- Production takes place in one firm-one worker pairs. A worker with human capital *h* and a firm with capacity *k* produce:

$$y(h,k) = k^{1-\alpha} h^{\alpha}.$$
(19)

Timing of Events

- The timing of events is as follows.
- First, each firm has to choose its capacity ("physical capital"), k, irreversibly. This choice captures the type of job the firm has designed and the line of business it has chosen, and is assumed to be costless. At this point, the firm does not know the type of the worker it will recruit.
- Next, the firm matches with a worker, finds out his type, and decides whether to shut down or continue. If it continues, it installs the required equipment and incurs a cost *ck*.
- Finally, wages are determined.

Frictional Equilibrium

- Suppose that there is random matching with one firm meeting one worker, and once they meet, the worker-firm pair have to decide whether to produce together, with zero earnings if they separate.
- As usual, bargaining implies the following wages

$$w^H(k)=eta k^{1-lpha}\eta^{lpha}$$
 and $w^L(k)=eta k^{1-lpha}$

• To simplify the algebra, let us normalize $c \equiv (1 - \beta)$.

Frictional Equilibrium (continued)

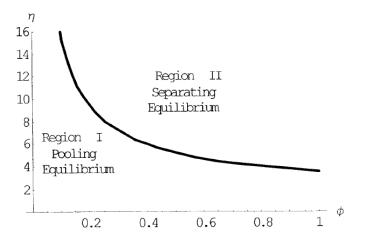
• The expected value of a firm choosing capacity k can be written as:

$$V(k, x^{H}, x^{L}) = \phi x^{H} (1 - \beta) \left[k^{1 - \alpha} \eta^{\alpha} - k \right] + (1 - \phi) x^{L} (1 - \beta) \left[k^{1 - \alpha} - k \right]$$
(20)

where x^j is the equilibrium probability that the firm produces with a worker of type j = L or H, conditional on matching with this worker.

- Since a fraction φ of workers are skilled and there is random matching, the firm produces with a skilled worker with probability φx^H, and obtains (1 − β)y(η, k) − ck = (1 − β) [k^{1−α}η^α − k]. The second part of (20) is explained similarly.
- Note that when the firm decides not to produce with the worker, i.e. x = 0, it does not incur the cost of capital, *ck*.

Frictional Equilibrium (continued)



Frictional Equilibrium (continued)

Proposition

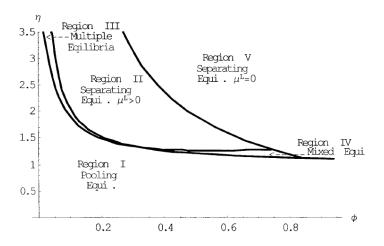
lf

$$\eta < \left(\frac{1-\phi}{\phi^{\alpha}-\phi}\right)^{1/\alpha} \tag{21}$$

then, there is a unique equilibrium which is pooling. All firms choose $k^P = a \left[\phi \eta^{\alpha} + (1-\phi)\right]^{1/\alpha}$, and $x^H(k^P) = x^L(k^P) = 1$. If $\eta > \left[(1-\phi) / (\phi^{\alpha} - \phi)\right]^{1/\alpha}$, there is a unique equilibrium which is separating. All firms choose capacity $k^H = a\eta$, $x^H(k) = 1$ and $x^L(k) = 0$.

 In the dynamic version, in the separating equilibrium there will also be some fraction of firms that create low physical capital jobs paying low wages directed at low skill workers.

Dynamic Equilibrium in a Picture



Implications

- An increase in η (corresponding to skill-biased technological change or changing human capital of skilled workers or globalization) will increase inequality, but this effect will be muted inside region 1 because search frictions create pooling.
- But an increase in η or in φ (increasing the fraction of skilled workers) can switch the economy from region wanted region 2, i.e., to the separating equilibrium. This will create a discrete jump in inequality as well as in the equilibrium composition of jobs.
- It is particularly interesting that an increase in the supply of skilled workers can change the equilibrium in their favor (we see here a flavor of induced skill biased technological change and directed technological change models).

Evidence

- Acemoglu (1999) presented several different types of evidence consistent with this:
 - A hollowing of the wage and occupation distributions (shown in greater detail later in Autor, Levy and Murnane, 2003, Acemoglu and Autor, 2011).
 - An increase in the heterogeneity of jobs in terms of physical capital to labor ratios.
 - A different pattern of mismatch between firms and workers (from PSID).

The Burdett-Mortensen Model

- A simple variant of search models can also generate endogenous wage dispersion. Consider the following model due to Burdett and Mortensen.
- There is a continuum 1 of workers, who can be employed or unemployed.
- Think of the workers as in the McCall sequential search world, observing wages from a given distribution (except that, imagine we are in continuous time, so workers see a wage at some flow rate).
- Moreover assume that both employed and unemployed workers receive wage offers at the flow rate *p*.
- An employed worker who receives an offer can leave his job and immediately start at the new job if he so wishes. The important assumption is that the future distribution of job offers and rate of job offers is unaffected by whether the worker is employed or not (this is not an assumption in the original Burdett-Mortensen model, but it simplifies life).

Daron Acemoglu (MIT)

The Burdett-Mortensen Model (continued)

- There is a continuum m < 1 of firms.
- They post wages and their wage offers are seen by a worker at the flow rate q. Thus p and q are exactly as in our standard search model, except that they are not what "matching" probabilities but flow rates of a worker seeing a wage, and a wage being seen by a worker.
- For simplicity, let us take p and q as exogenous.
- Unemployed workers receive a benefit of b < 1. Employed workers produce output equal to 1, and there is no disutility of work.
- There is exogenous separation at the rate *s*, and also potentially endogenous separation if workers receive a better wage offer.
- Both workers and firms are risk-neutral and discount the future at the rate *r*.

The Burdett-Mortensen Model (continued)

- Wage posting corresponds to a promise by the firm to employ a worker at some prespecified wage untill the job is destroyed exogenously.
- Workers observe promised wages before making their decisions.
- Let us denote the offered wage distribution by F(w), and let us restrict attention to steady states, assuming that this distribution is stationary.

Equilibrium

- First let's look at the search behavior of an unemployed worker.
- As usual, the worker is solving a straightforward dynamic programming problem, and his search behavior will be characterized by a reservation wage.
- Moreover, in this case the reservation wage is easy to pin down.
- Since there is no disutility and accepting a job does not reduce the future opportunities, an unemployed worker will accept all wages

$$w \ge b$$

- Let's now look at the behavior of an employed worker, currently working at the wage w_0 .
- By the same reasoning, this worker will take any job that offers

$w \ge w_0$

• Therefore, firms get workers from other firms that have lower wages and lose workers to exogenous separation and to firms that offer higher wages.

- Now with this structure, we can show that there will exist a non-degenerate continuous connected wage distribution over some range [b, w].
- Why? (Proceeding informally).
- First, it is easy to check that w
 ≤ 1. If w
 > 1, the firm would make negative profits. This implies that employing a (one more) worker is always profitable.
- Suppose that the wage distribution is not continuous, meaning that there is an atom at some point w'. Then it is a more profitable to offer a wage of $w' + \varepsilon$ than w' for ε sufficiently small, since with positive probability a worker will end up with two wages of w', thus accepting each with probability 1/2. A wage of $w' + \varepsilon$ wins the worker for sure in this case.

- Suppose that the wage distribution is not connected, so that there is zero mass in some range (w', w''). Then all firms offering w'' can cut their wages to $w' + \varepsilon$, and receive the same number of workers.
- The lower support has to be <u>w</u> = b. Suppose not, i.e., suppose <u>w</u> > b. Then firms offering <u>w</u> can cut their wages without losing any workers.
- Let's now look at the differential equations determining the number of workers employed in each firm and workers in unemployment.

• Unemployment dynamics are given by

$$\dot{u} = s\left(1-u
ight) - pu$$

since workers receive wage offers at the rate p, and all of them take their offers.

• Therefore, steady state unemployment is fixed by technology as

$$u = \frac{s}{s+p}$$

- However, employment rate of firms is endogenous. Imagine that the equilibrium wage distribution is given by G (w̃) and the offered wage distribution is F (w̃).
- Let us continue to restrict attention to steady states, where both of those are stationary. It is important that these two are not the same (why?).

• Then the level of employment of a firm offering wage *w* (now and forever) follows the law of motion

$$\dot{N}(w) = q\left(u + (1 - u) G(w)\right) - (s + p\left(1 - F(w)\right)) N(w)$$

where the explanation is intuitive; the offer of this firm is seen by a worker at the flow rate q, and if he is unemployed, which has probability u, he takes it, and otherwise he is employed at some wage distribution G. His wage is lower than the offered wage with probability G(w), in which case he takes the job.

• The outflow is explained similarly, bearing in mind that now what is relevant is not the actual wage distribution but the offered wage distribution *F*(*w*).

• To find the steady state, we need to set $\dot{N}(w) = 0$, which implies

$$N(w) = \frac{q(u + (1 - u) G(w))}{(s + p(1 - F(w)))}$$
(22)

• Moreover, we have a similar law of motion for the distribution function G(w). In particular, the total fraction of workers employed and getting paid the wage of less than or equal to w is

$$(1-u) G(w)$$

• The outflow of workers from this group is equal to

$$\left[s + p\left(1 - F\left(w\right)\right)\right]\left(1 - u\right)G\left(w\right)$$

by the same reasoning as above.

- The inflow of workers into the status of employed and being paid a wage less than w only come from unemployment (when a worker upgrades from the wage w' to w'' ∈ (w', w], this does not change G (w).
- Hence the inflow is

pF(w)u,

which is the measure of unemployed workers receiving an offer, pu, times the probability that this offer is less than w.

• Equating the outflow and the inflow, we obtain the cumulative density function of actual wages as

$$G(w) = \frac{pF(w)u}{[s+p(1-F(w))](1-u)}$$

• Now using the steady-state unemployment rate:

$$G(w) = \frac{psF(w)}{p[s+p(1-F(w))]}$$
(23)

• The important thing to note is that

$$G\left(w
ight) < F\left(w
ight)$$
 ,

meaning that the fraction of jobs in the equilibrium wage distribution below wage w is always lower than the fraction of offers below w, so that F first-order stochastically dominates G.

• Stated differently, this means that low wages have a lower probability of being accepted and, once accepted, a lower probability of surviving. Thus equilibrium wages are **positively selected** from offered wages.

• Now combining (23) this with (22), we obtain

$$N(w) = \frac{q\left(\frac{s}{s+p} + \frac{p}{s+p}\frac{psF(w)}{p[s+p(1-F(w))]}\right)}{(s+p(1-F(w)))} = \frac{psq}{(s+p(1-F(w)))^2}$$

- Thus we now have to solve for F(w) only, or for G(w) only.
- In equilibrium, all firms have to make equal profits, which means equal discounted profits. This is a complicated problem, since a new firm accumulates workers slowly. Rather than solve this problem, let us look at the limit where $r \rightarrow 0$. This basically means that we can simply focus on state state, and equal discounted profits is equivalent to equal profits in the steady state.

• The profits of a firm offering wage *w* (when the offer wage distribution is given by *F*), is

$$\pi\left(w\right) = \left(1 - w\right) N\left(w\right)$$

• In other words, an equilibrium satisfies

$$\pi\left(w
ight)=ar{\pi}$$
 for all $w\in {
m supp}F$,

where $\bar{\pi}$ is also determined as part of the equilibrium.

• Now solving these equations:

$$\pi\left(w\right) = \left(1 - w\right) \frac{psq}{\left(s + p\left(1 - F\left(w\right)\right)\right)^{2}} = \bar{\pi}$$

Inverting this:

$$F(w) = 1 - \sqrt{rac{(1-w)\,sq}{par{\pi}} + rac{s}{p}}$$

over the support of F.

 Moreover, we know that w = b is in the support of F, and F (b) = 0, and this implies

$$0=1-\sqrt{\frac{(1-b)\,sq}{p\bar{\pi}}+\frac{s}{p}}$$

or

$$ar{\pi} = rac{\left(1-b
ight) \mathit{psq}}{\left(\mathit{p}+\mathit{s}
ight)^2}$$

• Now substituting, we have

$$F(w) = 1 - \sqrt{\frac{(1-w)(p+s)^2}{(1-b)p^2}} + \frac{s}{p},$$

which is a well-behaved distribution function that is increasing everywhere.

• Moreover, since $F\left(ar{w}
ight)=1$, we also obtain that

$$\bar{w} < 1$$
,

so even the highest wages less than the full marginal product of the worker.

• From here, observed wage distribution is quite easy to calculate.

Discussion

- Why is there wage dispersion? The answer is similar to the models we have already seen.
- The Burdett-Mortensen model is sometimes interpreted as a model of "monopsony".
- The reasoning is that firms do not face a flat labor supply curve, but can increase their "labor supply" by increasing their wages (they attract more workers and avoid losing workers).
- The reason why wages are lower than full marginal product is argued to be this monopsony power. This is in fact quite **misleading**. In the baseline search model, there is both monopoly power and monopsony power (there is bilateral monopoly, that's why there is bargaining!). In fact, we saw that in the Diamond's Paradox, even though in equilibrium firms do not face an upward-sloping labor supply, they have full monopsony power, and can hold workers down to their reservation utility (unemployment benefit or zero).

Discussion (continued)

- The nice thing about the Burdett-Mortensen model is that it generates a wage dispersion together with employer-size dispersion, and it matches a very well-known stylized fact that larger employers pay higher wages.
- The typical interpretation for this is that larger employers attract higher-quality workers or somehow workers have greater bargaining power against such employers.
- Burdett-Mortensen turn this on its head; they argued that it is not that larger employers pay higher wages, it is that employers that pay higher wages become larger in equilibrium!

Discussion (continued)

- Nevertheless, there are theoretical objections to the Burdett-Mortensen model. The most important is that it is not optimal for firms to post wages. Instead they should post "contracts" that make workers pay upfront and receive their full marginal products. If this is not possible (because negative wages or bonding contracts are not allowed), they can make workers receive a low-wage early on, and increase their wages later. Why is this?
- Finally, note that even though there is wage posting here, there isn't *directed search*. In the next lecture, we will see that directed search is the essence. The previous model of wage dispersion in fact may have mimicked directed search, for reasons we are going to see more clearly soon.